



TFF 080 SUPPL VALVE RAL9016

Item no. 19905

Document type: **Product card**Document date: **2019-06-11**

Generated by: Systemair Online Catalogue

Description

Air deflector for screening of direction up to 180 degree.

The Systemair TFF circular supply diffuser. This diffuser has a shielding device for producing a directional (180°) distribution pattern and has an adjustable gap.

Function

The TFF is a circular supply diffuser for ceiling installation. The TFF consists of an inlet cone and diffuser unit containing sound-absorbent material. The technical specifications of the diffuser unit give it a wide range of applications. By rotating diffuser unit, the throw and pressure drop can be adjusted steplessly. Both concentric and eccentric distribution patterns can be selected by using the shielding device provided.

Design

The TFF is manufactured from sheet steel with a white powder-coated finish (RAL 9010-80) and is available in the following diameters: \emptyset 80, \emptyset 100, \emptyset 125, \emptyset 150, \emptyset 160 and \emptyset 200.

How to use for exhaust air

This device can be used for exhaust air.

Mounting

The TFF is easily fitted, either into the mounting frame or directly onto the duct using its friction springs. If the TFF is fitted to a PER plenum box, there must be a straight length, 4 times the duct's diameter, in front of the PER plenum box.

Technical details can be found here

Accessories

Accessories

RFU-080 Mounting Frame (6129) RFP-080 Mounting Frame (6714)

Documentation

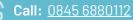
TFF IMO GB.pdf (135,56kB)



 $\hbox{ Document type: } \textbf{Product card} \mid \hbox{ Document date: } \textbf{2019-06-11} \mid \hbox{ Generated by: } \textbf{Online catalogue}$



6





Get In Touch

Email: info@adremit.co.uk



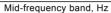
Diagram

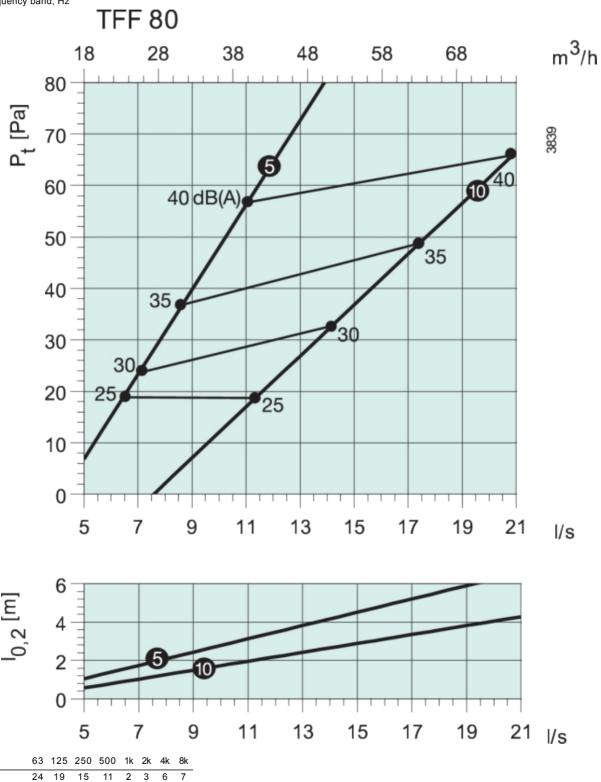
The diagram shows

Air volume (I/s and m3/h), total pressure (Pa), throw (I0,2), and sound pressure level [dB(A)] for air gaps measuring 10, 20, and 30 mm. There is a 15 mm air gap when the unit is shielded 180°, but the data for a 10 mm air gap still apply. The throw value, however, should be multiplied by 1,2.

Diagrams for TFF + PER is shown for TFF with an air gap of 30 mm.

Sound attenuation, ΔL (dB)





Name: TFF 080 SUPPL VALVE RAL9016 | Item no.: 19905

Document type: Product card | Document date: 2019-06-11 | Generated by: Online catalogue



Get In Touch



TFF 080

Call: <u>0845 6880112</u>



TFF 100	22	17	13	10	2	2	7	8
TFF 125	18	16	12	8	3	3	7	8
TFF 150	18	15	11	9	4	5	7	9
TFF 160	18	15	11	9	4	5	7	9
TFF 200	16	13	9	7	5	5	8	8
TFF 125 + THOR	22	17	13	16	8	9	11	13
TFF 160 + THOR	20	17	12	15	9	11	12	13
TFF 200 + THOR	19	16	12	16	11	12	11	12

Sound power level, Lw

Lw(dB) = LpA + Kok (LpA = diagram Kok = table) correction factor Kok

	63	125	250	500	1k	2k	- 4k	8k
TFF 080	16	9	6	0	-3	-11	-16	-20
TFF 100	19	8	6	1	-7	-15	-19	-21
TFF 125	24	10	4	-2	-8	-15	-20	-19
TFF 150	23	11	5	-2	-9	-14	-18	-23
TFF 160	23	11	5	-2	-9	-14	-18	-23
TFF 200	19	9	8	0	-7	-13	-17	-21
TFF 125 + THOR	14	8	9	-1	-5	-11	-15	-17
TFF 160 + THOR	15	7	10	-1	-7	-15	-18	-21
TFF 200 + THOR	18	8	7	-1	-4	-11	-13	-15
Tolerance	±6	±5	±2	±2	±2	±2	±2	±3

Name: TFF 080 SUPPL VALVE RAL9016 | Item no.: 19905

 $\label{eq:Document type: Product card | Document date: \bf 2019-06-11 | Generated by: \bf Online\ catalogue$



Get In Touch





Specification text

Type: TFF

Circular supply air-valve, white.

Supply air-valve for wall/ceiling mounting.

TFF consists of inlet part and central plate.

Coated with sound-absorbent material.

Pivotable central plate for regulation of air stream.

Material:

Steel sheet, powder coated in RAL 9016

Mounting:

Directly to circular duct or with mounting frame. TFF has clip-springs to provide easy mounting into duct or with mounting frames RFU/RFP.

- up to size 160mm, mounting frames are optional
- at size 200mm, Systemair recommends to use RFU/RFP 200

Name: TFF 080 SUPPL VALVE RAL9016 | Item no.: 19905

Document type: **Product card** | Document date: **2019-06-11** | Generated by: **Online catalogue**







Get In Touch

Email: info@adremit.co.uk