

# Stylish and energy efficient air curtain for large commercial premises

Pamir 4200, with a recommended installation height of 4,2 m or width of 6 m, has a modern and sleek design developed to fit all entrances. The air curtain is available for horizontal, vertical and recessed installation. The Pamir series is equipped with energy-efficient EC motors which enable stepless control of the airflow. An easy to open front allows quick access to facilitate both installation and maintenance.

#### **Energy efficient and sustainable**

The air curtain is equipped with EC motors that are up to 50% more energy efficient than traditional AC motors, and have a lower weight which makes for easier installations and greener transports.

#### **Intelligent control options**

The Pamir series is supplemented with an intelligent control system that allows you to optimize your comfort with minimum effort. Smart and automatic features enable simple setup and operation for different Frico products groups.

#### **High performance**

Frico air curtains are developed and manufactured in Sweden. The air curtains are tested in one of the most modern and advanced air and sound laboratories in Europe which means that we can guarantee a high performance product.



**Our Address** 

Design and specifications are subject to change without notice.



#### **Get In Touch**

#### 🗳 Call: <u>0845 6880112</u>

Email: info@adremit.co.uk



# Frico's Thermozone technology optimizes the air curtain



Frico air curtains create an invisible barrier at openings and doors which separates different temperature zones without limiting access for people and vehicles. Thermozone technology creates a highly uniform air barrier with a perfect balance between air volume and air velocity, regardless of whether it is the heat or the cold that you want to keep inside.



**Great energy savings** 

In many premises doors remain open for a significant part of the day, this results in huge losses of expensively heated or cooled air, especially when the temperature difference between outdoor and indoor air is great. With correctly installed air curtains great energy savings can be obtained.



**Comfortable indoor climate** 

Air curtains with Thermozone technology have optimized performance to provide a comfortable indoor climate free from drafts. The air curtain also keeps out emissions and insects.



#### Low sound level

With Thermozone technology Frico manufactures air curtains with very high airflow performance. This does not just make the air curtain more effective, but also has other advantages such as extremely low sound levels and reduced turbulence.

### Create the optimal solution to suit your specific needs

After you selected the air curtain to suit your specific needs (ambient, electrical heating, water heating) and length 1, 1,5, 2, or 2,5 you assemble your control and accessory options:

#### Select control system


Choose one of our FC Control systems.

#### Add valve system

Water heated units must be supplemented with a valve system.



Horizontal, recessed or vertical installation.





#### **Get In Touch**

**Call:** <u>0845 6880112</u>

Email: info@adremit.co.uk

#### **Our Address**

### **Technical specifications**

Voltage motor: 230V~

#### Ambient, no heat - PAFEC4200 A (IP24\*\*)

Item number	Туре	Output	Airflow*1	Sound power* <sup>2</sup>	Sound pressure* <sup>3</sup>	Amperage motor	Length	Weight
		[kW]	[m³/h]	[dB(A)]	[dB(A)]	[A]	[mm]	[kg]
230355	PAFEC4210A	0	1200/2400	78	46/62	3,2	1039	37
230360	PAFEC4215A	0	1800/3500	79	47/64	4,1	1549	49
230365	PAFEC4220A	0	2300/4700	81	48/65	6,0	2039	64
230370	PAFEC4225A	0	3100/6150	83	50/67	6,9	2549	78

#### Electrical heat - PAFEC4200 E (IP20)

Item number	Туре	Output steps	Airflow*1	∆ <b>t*</b> 4	Sound power* <sup>2</sup>	Sound pressure* <sup>3</sup>	Amperage motor	Voltage [V] Amperage [A]	Length	Weight
		[kW]	[m³/h]	[°C]	[dB(A)]	[dB(A)]	[A]	(heat)	[mm]	[kg]
230356	PAFEC4210E12	3,9/7,8/12	1200/2400	30/15	78	46/62	3,2	400V3~/16,9	1039	44
230361	PAFEC4215E18	6,0/12/18	1800/3500	30/15	80	47/64	4,1	400V3~/26	1549	64
230366	PAFEC4220E24	7,8/16/24	2300/4700	30/15	81	48/65	6,0	400V3~/33,8	2039	85
230371	PAFEC4225E30	9,9/20/30	3100/6150	29/15	83	50/67	6,9	400V3~/42,9	2549	100

#### ● Water heat - PAFEC4200 WL, coil for low water temperature (≤80 °C) (IP24\*\*)

Item number	Туре	Output*5	Airflow*1	$\Delta t^{\star 4,5}$	Water volume	Sound power* <sup>2</sup>	Sound pressure* <sup>3</sup>	Amperage motor	Length	Weight
		[kW]	[m³/h]	[°C]	[1]	[dB(A)]	[dB(A)]	[A]	[mm]	[kg]
230358	PAFEC4210WL	15	1100/2300	24/19	1,9	78	45/62	3,2	1039	44
230363	PAFEC4215WL	23	1700/3400	25/20	3,0	80	46/64	4,1	1549	58
230368	PAFEC4220WL	32	2200/4600	25/20	4,1	81	47/65	6,0	2039	79
230373	PAFEC4225WL	41	2800/5750	26/21	5,2	83	49/67	6,9	2549	96

#### ♦ Water heat - PAFEC4200 WH, coil for high temperature water (≥80 °C) (IP24\*\*)

Item number	Туре	Output*6	Airflow*1	$\Delta t^{*4,6}$	Water volume	Sound power* <sup>2</sup>	Sound pressure* <sup>3</sup>	Amperage motor	Length	Weight
		[kW]	[m³/h]	[°C]	[1]	[dB(A)]	[dB(A)]	[A]	[mm]	[kg]
230357	PAFEC4210WH	13	1100/2300	22/17	1,3	78	45/62	3,2	1039	43
230362	PAFEC4215WH	19	1700/3400	22/17	2,0	80	46/64	4,1	1549	58
230367	PAFEC4220WH	27	2200/4600	23/18	2,7	81	47/65	6,0	2039	76
230372	PAFEC4225WH	33	2800/5750	22/17	3,8	83	49/67	6,9	2549	92

#### ● Water heat - PAFEC4200 WLL, coil for very low temperature water (≤60 °C) (IP24\*\*)

Item number	Туре	Output* <sup>7</sup>	Airflow*1	$\Delta t^{*4,7}$	Water volume	Sound power* <sup>2</sup>	Sound pressure* <sup>3</sup>	Amperage motor	Length	Weight
		[kW]	[m³/h]	[°C]	[1]	[dB(A)]	[dB(A)]	[A]	[mm]	[kg]
230359	PAFEC4210WLL	9,3	1000/2200	15/12	2,5	77	45/61	3,2	1039	47
230364	PAFEC4215WLL	14	1600/3300	15/13	4,7	79	46/63	4,1	1549	65
230369	PAFEC4220WLL	19	2100/4450	15/13	7,5	80	46/64	6,0	2039	87
230374	PAFEC4225WLL	24	2700/5600	15/13	9,6	82	48/66	6,9	2549	106

\*1) Low/high airflow (2V/10V).

\*<sup>2</sup>) Sound power (L<sub>m</sub>) measurements according to ISO 27327-2: 2014, Installation type E. \*<sup>3</sup>) Sound pressure (L<sub>m</sub>). Conditions: Distance to the unit 5 metres. Directional factor: 2. Equivalent absorption area: 200 m<sup>2</sup>. At low/high airflow (2V/10V). \*<sup>4</sup>)  $\Delta t$  = temperature rise of passing air at maximum heat output and low/high airflow (2V/10V).

\*5) Applicable at water temperature 80/60 °C, air temperature, in +18 °C.
 \*6) Applicable at water temperature 80/60 °C, air temperature, in +18 °C.
 \*7) Applicable at water temperature 40/30 °C, air temperature, in +18 °C.
 \*5.67) See www.frico.net for additional calculations.

\*\*) Horizontal mounting and vertical mounting to the right (seen from the inside): IP24.

Vertical mounting to the left (seen from the inside): IP21.

Manufactured in Sweden with a corrosion proof housing made of hot zinc-plate and powder coated steel panels. Front and service hatch are made of powder coated aluminium. Colour front and service hatch: white, RAL 9016, NCS S 0500-N. Colour grille, rear section and ends: grey, RAL 7046.

> r f 3



#### **Get In Touch**

М

Call: 0845 6880112

Email: info@adremit.co.uk

#### **Our Address**

# Horizontal mounting

#### Pamir 4200



#### **Horizontal mounting**

The recommended installation height of Pamir 4200 is 4,2 m. The air curtain can be installed on a wall or supended from a ceiling. It can also be installed recessed into suspended ceilings.

When the air curtain is mounted horizontally the outlet air grille must be facing downwards as close to the door as possible. For the protection of wider openings, several units can be mounted next to each other using a joining kit. Design kits which conceals cables, pipes and mountings are available for both wall and ceiling installations.

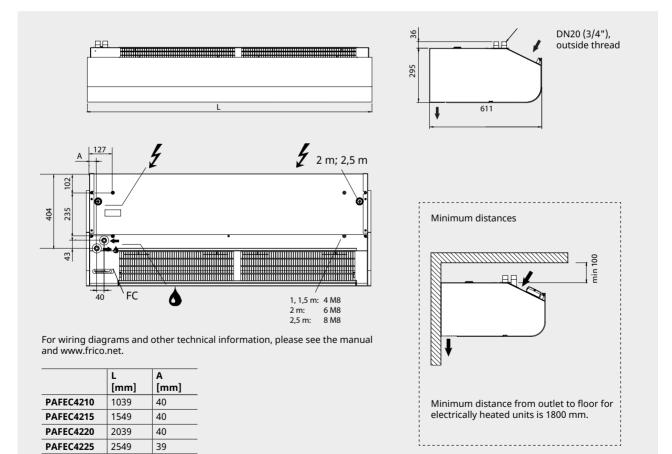
#### Connection

An easy to open front allows quick access to facilitate both installation and maintenance.

The air curtain has an integrated PC board which is connected to the selected external control system FC. Control is supplied by 230V~ to the PC board. The PC board is accessed via cable glands on the top of the unit. Communication- and sensor cables are connected to the PC board.

The electrical connection is made on the top of the unit. Power supply for electrical heated air curtains (400V3~) is routed via the motor compartment.

Water heated units are connected to the water system on top of the unit. Flexible hoses are available as accessories. Water heated units must always be supplemented with a valve kit mounted outside the unit. See Valves and Accessories.



Recommended installation height varies depending on the relevant premises. See www.frico.net for further information.

#### Get In Touch

Call: 0845 6880112

Email: info@adremit.co.uk

#### **Our Address**

# Vertical mounting

#### Pamir 4200



#### Vertical mounting

The recommended installation width of Pamir 4200 is 6 m with air curtains on both sides of the opening. Units from 1,5 metres and longer may be used vertically. They can be reversed and placed on either side of the door.

The air curtain is mounted vertically as close as possible to the door. For the best effect air curtains should be placed on both sides of the opening. Each unit must be supplemented with a vertical kit (accessory) to mount it on the floor and also to mount two units on top of each other for higher entrances. The air curtain must always be secured at the top. The design kit (accessory) is used to hide pipes and cables.

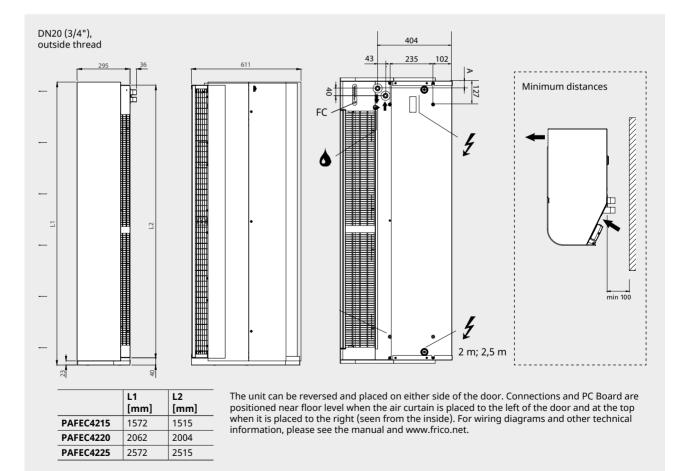
#### Connection

An easy to open front allows quick access to facilitate both installation and maintenance.

The air curtain has an integrated PC board which is connected to the selected external control system FC. Control is supplied by 230V~ to the PC board. The PC board is accessed via cable glands on the back of the unit. Communication- and sensor cables are connected to the PC board.

The electrical connection is made on the back of the unit. Power supply for electrical heated air curtains (400V3~) is routed via the motor compartment.

Water heated units are connected to the water system on the back of the unit. Flexible hoses are available as accessories. Water heated units must always be supplemented with a valve kit mounted outside the unit. See Valves and Accessories.



Recommended installation width varies depending on the relevant premises. See www.frico.net for further information.

#### Get In Touch

### **Call:** <u>0845 6880112</u>

Email: info@adremit.co.uk

#### **Our Address**

### FC Control system

Frico air curtains come with an integrated PC-board and are supplemented with the intelligent control system FC of your choice, working together to create many smart and energy saving features. There are four different packages to choose from, depending on your requirements.

FC Direct	FC Smart	FC Pro	FC Building - BMS
Entry level • Door contact • Calendar function • Filter timer	<ul> <li>FC Direct +</li> <li>Control via app (Bluetooth)</li> <li>Wireless sensors possible</li> <li>Adjustable calendar function</li> <li>Away and Boost function</li> <li>Adjustable filter timer</li> <li>Vestibule function</li> <li>Zone possibility</li> <li>Enhanced water control possible</li> </ul>	<ul> <li>FC Direct + FC Smart +</li> <li>Automatic air flow control</li> <li>Automatic heat blocking</li> </ul>	FC Direct + • 0-10V, potential free contact or Modbus • Automatic air flow control* • Automatic heat blocking* • Heat and fan settings • Alarm indication • Read values • Enhanced water control possibl * Requires outdoor temp signal



#### FC Direct

Entry level control system for a great start. The door contact provides an automatic energy-saving function, as the air curtain becomes active only when the door is open. When the door is closed, it remains on stand-by or runs on a lower fan speed if extra heat is needed. With the calender function, you can choose periods of comfort and reduced mode.



#### FC Smart

Second level control system for full freedom. FC Smart comes with all features from FC Direct plus additional energy saving features and the possibility of app control (Bluetooth). The app gives you access to all functions in the system, allowing you to set it up exactly the way you want it. It also enables you to create different zones with different settings in a larger system.



#### FC Pro

Third level control system for maximum savings. FC Pro comes with all features from FC Direct and FC Smart plus additional automatic energy saving features. By receiving and reacting to information about indoor and outdoor temperatures, the right amount of heat and air flow is added to avoid overshoots and thus reducing energy consumption.



#### FC Building - BMS system

Comprehensive control system for buildings, with the option to control via 0-10V, potential free contact (e.g. a relay) and/or Modbus RTU (RS485). FC Building enables you to receive product information status and alarms. Modbus allows for full use of all the energy saving features within the control system.

Item number	Туре	Description
74684	FCDA	FC Direct, first level control system
74685	FCSA	FC Smart, second level control system
74686	FCPA	FC Pro, third level control system
74687	FCBA	FC Building, BMS system



#### Get In Touch

Call: 0845 6880112

Email: info@adremit.co.uk

#### **Our Address**

### Control system content and accessories

FC Control system helps to create many smart and energy saving features. In addition to our four packages, components can be added to expand and customize the system. With the app levels (FC Smart and FC Pro) it is also possible to create and control different zones. Each added zone needs to be equipped with one FC Direct and can be designed to fit its specific needs by adding different accessories.















#### FC Direct, control kit

Control panel for fan and heat, door contact and 5 m communication cable. Used for additional zones with FC Smart and FC Pro. IP44.

#### FCRTX, external room temperature sensor

For reading of the room temperature on another location than that of the control panel, incl. 10 m sensor cable. IP20.

#### FCOTX, outdoor temperature sensor

Reading the outdoor temperature, incl. 10 m sensor cable. Enables automatic air curtain control and heat blocking. IP44.

#### FCLAP, local access point

Local access point for extra wireless sensors (when operating more than 8 sensors) and extended range for wireless sensors or app control (Bluetooth), incl. 10 m communication cable. IP44.

#### FCSC/FCBC, cable

FCSC Sensor cable available in 10 or 25 m for extra length. FCBC Communication cable for additional products within the same zone, available in 5, 10 or 25 m.

#### FCDC, door contact

The door contact regulates the airflow on/off. Allows you to control air curtains at different doorways individually within the same zone.

#### FCTXRF, indoor/outdoor wireless sensor

Indoor/outdoor wireless sensor with same features as FCRTX and FCOTX. The set up as outdoor or indoor sensor is made by a switch inside the sensor. Range up to 50 m. Battery life: 3-5 years. IP44.

Content

FCCF control panel

FCBC05

• FCDC

FCBC10 FCDC FCLAP

FC Smart

• FCCF control panel

Content

### FC Pro

Content

FCCF control panel

- FCBC10
- FCDC
- FCLAP
- FCTXRF

#### FC Building - BMS

Content

- FCCF control panel
- FCBC10
- FCDC
- FCBAP building access point

Item number	Туре	Description	Dimensions
74684	FCDA	FC Direct, first level control system	89x89x26 mm (FCCF)
74694	FCRTX	External room temperature sensor	39x39x23 mm
74695	FCOTX	Outdoor temperature sensor	39x39x23 mm
74699	FCLAP	Local access point for extra wireless sensors and extended range	89x89x26 mm
74718	FCBC05	Extra communication cable, 5 m	5 m
74719	FCBC10	Extra communication cable, 10 m	10 m
74720	FCBC25	Extra communication cable, 25 m	25 m
74721	FCSC10	Extra sensor cable, 10 m	10 m
74722	FCSC25	Extra sensor cable, 25 m	25 m
17495	FCDC	Door contact	
74703	FCTXRF	Indoor/outdoor wireless sensor (for FC Smart, FC Pro)	89x89x26 mm



#### **Get In Touch**

**Call:** <u>0845 6880112</u>

Email: info@adremit.co.uk

#### **Our Address**

### Water control

Water heated units must be supplemented with valves. The valve system controls the water flow and activates maximum heat only when needed. By activating the built-in bypass feature, a small leakage flow is let through to make sure there is always hot water in the heating coil, providing frost protection and faster heating. The return water temperature sensor is making sure that as much energy as possible from the water in the coil is used, thus reducing energy consumption.



#### VPFC, pressure independent and modulating valve system

Two way pressure independent control and adjustment valve with modulating actuator and shut-off valve.



#### FCWTA, return water temperature sensor

Enables control of return water temperature and automatic bypass function, which provides extended frost protection and reduced energy consumption.

Item number	Туре	Dimension valves	Flow range l/s
238293	VPFC15LF	DN15	0,012-0,068
238294	VPFC15NF	DN15	0,024-0,13
238295	VPFC20	DN20	0,058-0,32
238296	VPFC25	DN25	0,10-0,60
238297	VPFC32	DN32	0,22-1,03
74702	FCWTA	Return water tempera	ture sensor

### Accessories - water heated units







#### FHDN20, flexible hoses

Flexible hoses for easy and practical installation of water heated unit. FHDN20: length 350 mm. FHDN2010: length 1 m. DN20, inside thread, 90° bend.

#### PA34EF, external intake filter

Fine mesh filter that prevents ingress of dirt and deposits to water heated units. The filter is easy to attach and remove thanks to the integrated magnetic strips. Makes maintenance easier since the unit does not need to be opened.

#### DTV200S, filter pressure guard

Measures the differential pressure, which indicates how dirty the filter is in water heated units. The metering hose is connected to the suction side of the unit (after the filter). Adjustment is performed on site depending on the unit and the environment. Adjustable range 20-300 Pa. Potential free, changeover alarm contact.

Item number	Туре	Used for	Consists of
18055	FHDN20	PAFECW4210/4215/4220/4225	2
88906	FHDN2010	PAFECW4210/4215/4220/4225	2
19064	PA34EF10	PAFECW4210	1
19065	PA34EF15	PAFECW4215	1
19066	PA34EF20	PAFECW4220	1
19067	PA34EF25	PAFECW4225	1
17597	DTV200S	PAFECW4210/4215/4220/4225	1



#### Get In Touch

**Call:** <u>0845 6880112</u>

Email: info@adremit.co.uk

#### **Our Address**







#### PA34WB/PAWBL, wall brackets

Brackets for installing unit horizontally on a wall. PAWBL is used when the unit must be mounted further out from the wall. PA34WB: length 400 mm, PAWBL: length 560 mm.

Accessories - horizontal mounting

#### PA34CB, ceiling brackets

Ceiling brackets for installing the unit from the ceiling using wires or threaded bars (not included). Best combined with vibration dampers (PA34VD) when using threaded bars.

#### PA34WS, wire suspension kit

Galvanized wires with wire locks to secure the unit from the ceiling. Length 3 m. Used together with ceiling brackets (PA34CB).

#### PA34TR, threaded bars

Threaded bars for installing unit on to a ceiling. Length 1 m. Used together with ceiling brackets (PA34CB). Supplemented with vibration dampers (PA34VD) for reduced vibration.

#### PA34VD, vibration dampers

Reduces vibrations for ceiling installations with threaded bars.

#### PA4JK, joining kit

Used to join horizontal units together for a sleek and unified installation. Consists of joint bracket and mounting parts.

#### PA4XT, outlet extension

Outlet extension with telescopic function. Used for recessed installation of units in suspended ceilings. 130-200 mm.

#### PA4DW, design kit for wall mounting

Used to conceal mountings, cables and pipes. Used together with ceiling brackets PA34WB.

#### PA4DC, design kit for ceiling mounting

Used to conceal mountings, cables and pipes. The design kit has a telescope function that can be adapted for the installation. It can also be extended with one or more extension parts. Two design kits are required for 1 and 1.5 metre units, while 2 metre units need three kits and 2.5 metre units need four kits. Available in: small 200-300 mm, medium 300-500 mm, large 500-900 mm, extension 420 mm.

Item number	Туре	Used for	Consists of
18044	PA34WB15	PAFEC4210/4215	2
18045	PA34WB20	PAFEC4220	3
18046	PA34WB30	PAFEC4225	4
214951	PAWBL15	PAFEC4210/4215	2
214952	PAWBL20	PAFEC4220	3
214953	PAWBL30	PAFEC4225	4
18059	PA34CB15	PAFEC4210/4215	4
18060	PA34CB20	PAFEC4220	6
18061	PA34CB30	PAFEC4225	8
18062	PA34WS15	PAFEC4210/4215	4
18063	PA34WS20	PAFEC4220	6
18064	PA34WS30	PAFEC4225	8
18056	PA34TR15	PAFEC4210/4215	4
18057	PA34TR20	PAFEC4220	6
18058	PA34TR30	PAFEC4225	8
18065	PA34VD15	PAFEC4210/4215	4

Item number	Туре	Used for	Consists of
18066	PA34VD20	PAFEC4220	6
18067	PA34VD30	PAFEC4225	8
110760	PA4JK	PAFEC4200	1
19090	PA4XT10	PAFEC4210	1
19091	PA4XT15	PAFEC4215	1
19092	PA4XT20	PAFEC4220	1
19093	PA4XT25	PAFEC4225	1
110838	PA4DW10	PAFEC4210	1
110839	PA4DW15	PAFEC4215	1
110840	PA4DW20	PAFEC4220	1
110841	PA4DW25	PAFEC4225	1
13557	PA4DCS	PAFEC4200	1
13559	PA4DCM	PAFEC4200	1
13560	PA4DCL	PAFEC4200	1
13561	PA4DXT	PAFEC4200	1



#### **Get In Touch**

Call: 0845 6880112

Email: info@adremit.co.uk

#### **Our Address**





#### PA4JK, vertical kit

Used to adapt a horizontal unit for vertical installation. Includes floor frame and mounting parts to support the top. Vertical kit allows two units to be installed on top of each other. One vertical kit is needed per unit.

Accessories - vertical mounting

#### AXP300, collision protection

Floor placed protection against impact from e.g. shopping trolleys.

#### PA4VDW, design kit for vertical mounting

Used to conceal cables and pipes.

#### PA4HE, extension hood

Fills the space between the unit and the ceiling for vertical mounting and provides a neater installation. PA4HEVDW: extension hood for units with design kit.

Item number	Туре	Used for	Consists of
110760	PA4JK	PAFEC4210/4215/4220/4225	1
10028	AXP300	PAFEC4210/4215/4220/4225	1
110754	PA4VDW15	PAFEC4215	1
110755	PA4VDW20	PAFEC4220	1
110756	PA4VDW25	PAFEC4225	1
	PA4HE	PAFEC4210/4215/4220/4225	1
	PA4HEVDW	PAFEC4210/4215/4220/4225	1



Vertical mounted Pamir 4200 with a vertical kit to allow two units to be installed on top of each other.



#### Get In Touch

Call: 0845 6880112

Email: info@adremit.co.uk

#### **Our Address**