



# Airius Model 45/PS-4 Titan Product Information Sheet

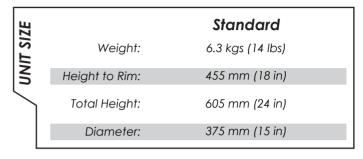
45/PS-4T-230V



# **DIMENSIONS**



# **PROPERTIES**



)R		230V
MOTOR	Watts* @ 50 htz:	42
×	RPM* @ 50 htz:	1,450
	CFM* @ 50 htz (m3/hr):	595 (1,010)
	AMPS* @ 50 htz:	0.19
	*Motor data provided by motor manufacturer and is subject to change at anytime	







#### TITAN SERIES RANGE - MODEL STANDARD 45/PS-4

#### **COVERAGE**

• Ceiling Height = 8m - 12m (26 - 39 ft) • Nozzle Height = 7.5m - 11m (24 - 36 ft) Diameter = 11m - 13m (36 - 43 ft)

• Floor area  $= 89m^2 - 133m^2 (958 - 1,432 \text{ ft}^2)$ 

#### **MOTOR**

- Single phase, permanent split capacitor, single speed (variable with optional speed control), axial motor
- Sealed bearings, no lubrication required

#### **OPERATING TEMPERATURES**

• Operating Temp = -25°C (-13°F) to 70°C (158°F)

Thermal shut off =  $135^{\circ}$ C (275°F) Reset =  $125^{\circ}$ C (255°F) Reset

#### HOUSING

- ABS Resin Inc. internal fixed blade stator
- 5VA flame resistance rating
- 1.8m (6') steel safety leash cable (fastened to housing)

#### **NOISE LEVEL**

 Floor Level  $0 - 35 \, dB(A)$ 

#### **INGRESS PROTECTION**

• IP44 Rated

#### **COLOUR**

- Black as standard
- Can be tailor painted to your colour specifications

#### **ACCESSORIES & OPTIONS**

- Suspended Series kit Allows model 45/PS-4 Titan Airius unit to be mounted in a suspended ceiling
- Speed Controls On/off speed controls allow for variable output from Airius unit. 1 AMP and 5 AMP controls available

### WARRANTY

- 5 years parts and workmanship from shipping date
- 120 day money back guarantee (T's & C's apply)

Airius Europe Ltd

Holwell Farm, Cranborne, Dorset BH21 5QP

www.airius.co.uk

+44 (0)1202 554200



**Get In Touch** 

Call: 0845 6880112

Email: info@adremit.co.uk

**Our Address** 





# Airius Model 45/PS-4 Titan Product Information Sheet

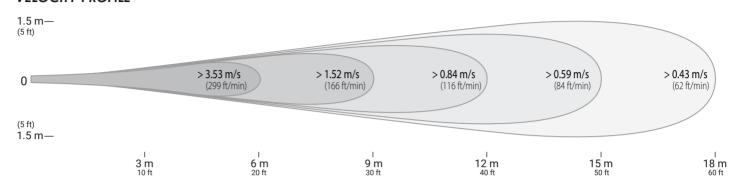
45/PS-4T-230V



Page 2 of 2

## **PROPERTIES**

#### **VELOCITY PROFILE**




## **PLACEMENT**

#### **PREPARATION**

- Install electrical circuit(s) and outlet(s) in accordance with national and local electric codes
- Outlets should generally be mounted vertically unless a "twist/locking" type is being used
- Wall switch may be installed in circuit to disable power and prevent electrical hazards when servicing
- Confirm electrical continuity of Airius unit on the ground before permanently mounting in the ceiling

#### **INSTALLATION**

- Hang vertically as high in the ceiling as possible Typically 300mm (12") - 450mm (18") from the roof deck to intake
- The Airius unit performs best when air column from the nozzle is unimpeded to the floor
- Use professionally installed hardware, capable of supporting a minimum of five times the weight
- Hardware to hang the unit includes but is not restricted to: Hooks, chains, cables, carabiners, bridle rings, beam clamps and bolts
- Density of the placement is directly related to the effectiveness, performance and savings
- Mount out of reach from people and animals
- Floor plans, mezzanines, office locations, machinery, people placement, plumbing, lighting, duct work, electrical systems, natural light/air systems, cranes, doors, windows, ventilation and fire suppression systems are all factors in properly locating the Airius system within the ceiling



#### **OPERATION**

- Designed to operate 24 hours-a-day, 7 days-aweek to maintain thermal equalization/humidity equalization
- Use optional speed control to fine tune RPM if needed

#### **MAINTENANCE**

- Frequency of cleaning will vary by application and environment
- You may clean the plastic housing with a damp warm cloth, using mild household detergents
- Do not use petroleum products, thinners or solvents to clean any part of the Airius unit
- If the Airius unit fails, contact manufacturer

Airius LLC, © 2011. All Rights Reserved.

Airius Europe Ltd

Holwell Farm, Cranborne, Dorset BH21 5QP

www.airius.co.uk

+44 (0)1202 554200



**Get In Touch** 

Call: <u>0845 6880112</u>

**⊠** Em

Email: info@adremit.co.uk

**Our Address**